



The Broad GDAC Pipeline

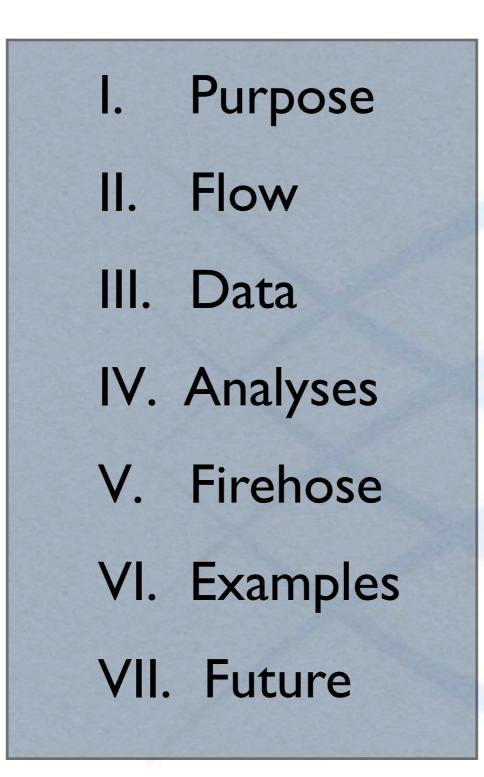
Michael S. Noble GDAC Pipeline Manager

On Behalf of Broad/DFCI GDAC Team :

Lynda Chin, Pl Gaddy Getz, Pl Peter Park Douglas Voet Gordon Saksena Kristian Cibulskis Rui Jing Michael Lawrence Andrey Sivachenko Carrie Sougnez John Zhang Yinghong Xiao

Spring Liu Hailei Zhang Sachet Shukla Terrance Wu Lihua Zou Richard Park Peter Carr Marc Danie Nazaire

Outline



Aside: Since You Don't Know Me

- Computational Scientist
- 3 months in cancer genomic analysis @ Broad
- Last 14 Years in astrophysics @ Harvard & MIT
- Managing/developing pipeline & analysis infrastructure
- And publication research/SW for spectral analysis
- For Chandra X-Ray Observatory (11 years in flight)
- Research interests in parallel computing, spectral modeling, data analysis & vizualization, automated code generation, modular/scriptable numerical SW

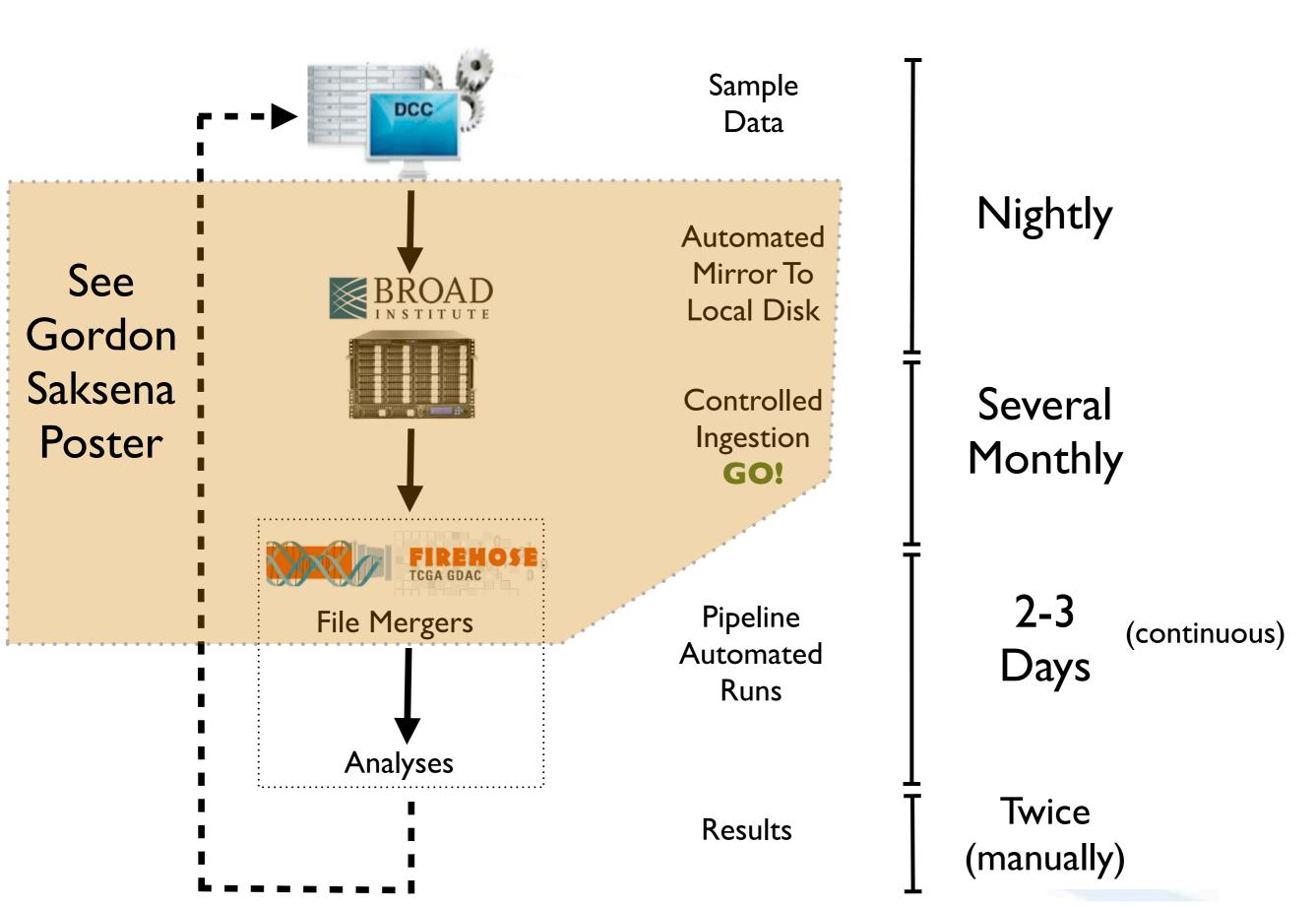
I. Purpose

Coordinate the flow of massive, terabyte-scale genomic datasets through scores of quantitative algorithms.

With the aims of automation, high throughput, and nearly turnkey reproducibility.

While facilitating research & discovery.

II. Flow



III. Data

Tumor Type	Biospecimen #	Any level I data	clinical data	CNAs	Methylation	mRNA	miRNA	Maf File
BRCA	280	186	0	176	186	0	0	0
COAD	167	155	0	137	154	0	0	0
GBM	481	448	454	444	261	444	415	0
KIRC	213	41	19	39	40	41	0	0
KIRP	48	41	0	39	36	41	0	0
LAML	202	188	0	0	188	0	0	0
LUAD	129	33	0	21	32	33	0	0
LUSC	133	116	0	116	115	116	0	0
ov	586	571	520	570	425	568	566	384
READ	51	69	0	50	69	69	0	0
STAD	82	35	0	35	0	0	0	0
UCEC	70	24	0	24	24	0	0	0
Total	2442	1907	993	1651	1530	1312	981	384

November 5 Analysis Run : 12 tumor types

www.broadinstitute.org/~gdac/TumorDataSummary.png

- Daily auto-mirror DCC \longrightarrow Broad local disk
- **Partition:** to one sample per file (part of normalization)
- Daily ingestion into FireHose DEV & PROD workspaces
- Controlled ingestion into production analysis: press GO
- Date-stamped workspaces created: inherit from PROD
- Selection: filtered (by DNU list) samples merged ...
 - Into files whose names seed L3 input annotations

See Gordon Saksena Poster



Sunday, November 7, 2010 1:36:19 PM EST

Workspace: prod__2010_11_05__ov__01

IV. Analyses

PIPELINE WORKFLOW STATUS

Show only jobs in: AN_PAPER_OV_489 :

22 Pipelines

For workflow: GDAC Workflow Start Jobs With Priority: Normal

WORKFLOW STATUS

	Pipeline	Reports	Job Count		Analysis Ready	
:	convertCNLevelIIIData	·····.	1	0%	o%	0%
•	Correlate microRNA Expression with Clinical Data	<u>view</u>	1	0%	0%	0%
:	Find miR Direct Targets	view	1	0%	o%	0%
:	GDAC CNMF miRNA clustering	view	1	0%	o%	0%
•	GDAC Correlate Expression with Methylation	<u>view</u>	1	0%	0%	0%
	GDAC median mRNA Expression	•	1	0%	o%	0%
	GDAC miRNAConsensusClustering	view	1	0%	o%	0%
	Gistic2	view	1	0%	o%	0%
	MutSig	view	1	0%	o%	0%
:	MutSigNoIndels	view	1	0%	o%	0%
•	Correlate gene mutation status with Clinical data	<u>view</u>	1	0%	0%	0%
•	Correlate miRNA CNMF clustering with Clinical data	<u>view</u>	1	0%	0%	0%
•	Correlate miRNA consensus clustering with Clinical data	<u>view</u>	1	0%	0%	0%
•	Correlate mRNA Expression with Clinical data	<u>view</u>	1	0%	0%	0%
:	GDAC CNMF_mRNA_clustering	view	1	0%	o%	0%
:	GDAC mRNAConsensusClustering	view	1	0%	o%	0%
:	MakeReducedSegment	•	1	0%	o%	0%
•	Correlate mRNA CNMF clustering with Clinical data	<u>view</u>	1	0%	0%	0%
•	Correlate mRNA consensus clustering with Clinical data	<u>view</u>	1	0%	0%	0%
:	GetCopyNumberExpCor	<u>view</u>	1	о%	o%	0%
:	GetCopyNumberExpCorMiRNA	view	1	o%	o%	0%
•	GDAC_geneListPathwayEnrichmentPipeline	<u>view</u>	1	о%	o%	0%

Nov 5th Run Ovarian

48 Hours: Ingest to Completion

IOO% Success

Uploaded to DCC

- Constitutes signficant portion of OV manuscript
- Regenerated in days, automatically
- With <u>novel results</u> included in resubmitted OV ms!
- Contrast to manual effort, by teams over months.
- Results + reports uploaded to DCC
- Manually, but automated + SDRF in works

• 23 analysis pipelines currently installed, including:

- MutSig (with and w/out indels)
- Gistic2
- 7 clinical correlations
- methylation VS expression
- gene list pathway enrichment
- multiple clusterings
- PARADIGM (lite)
- Covering all data types:
 - mRNA, miRNA Expression
 - methylation
 - copy number
 - mutation
 - clinical
 - Collected into automated workflow
 - Run against each of 12 tumor types with extant data
 - Majority have reports

External Module Benz/Vaske UCSC

- Basic pre-defined integrative analyses
- 2 data types in most cases
- Include single data type analysis (level IV) when required for integrative analysis
- Intermediate data files available for use in algorithms at other centers

Example

Gene-centric summary table output from PL (one per datatype) can be fed to Oncoprint at MSKCC's cBio pathway portal

In The Queue

NetBox

Sam NG, UCSC

Cerami et al MSKCC Integrated; need reports for runs

TBD

ICluster

ditto

TBD

RNA-Seq

A. Sivachenko Broad

Co-occurrence mutual exclusivity J. Weinstein M.D. Anderson

TBD

TBD

Putting New Codes In

- Source code not private (published/open/available)
- Tested on TCGA data, preferably multiple tumors
- Runnable from Unix
- Drivable by command line args
- Meaning essentially any language is OK, even proprietary runtimes (but only MatLab so far)
- Library ok, but need executable wrapper
- Then contact us

Autonomy would be ideal: you put your codes in yourself Security / authentication / IRB privacy issues Under active consideration



- Version control for computational experiments
- On steroids :

Capable of generating 100K reproducible LSF jobs in just seconds

- Portable: Java implementation, browser UI
- ROBUST research tool: used daily by scores
- Evolving to GDAC production use case

- Currently runs only @ Broad (protected data)
- VPN for off-site access:

Daily use by DFCI contributors Daily use by Broadies@Home

 We proposed to build a TCGA-wide VPN to run Firehose, allowing entire TCGA to directly install tools and interact with results --> This was not funded.

Bad Old Days : Manual Experiment Mgmt

- % mkdir my_GISTIC_run_Nov_10_OV
- % cd
- % ftp JAMBOREE.nih.gov
- % tar xvjf ...

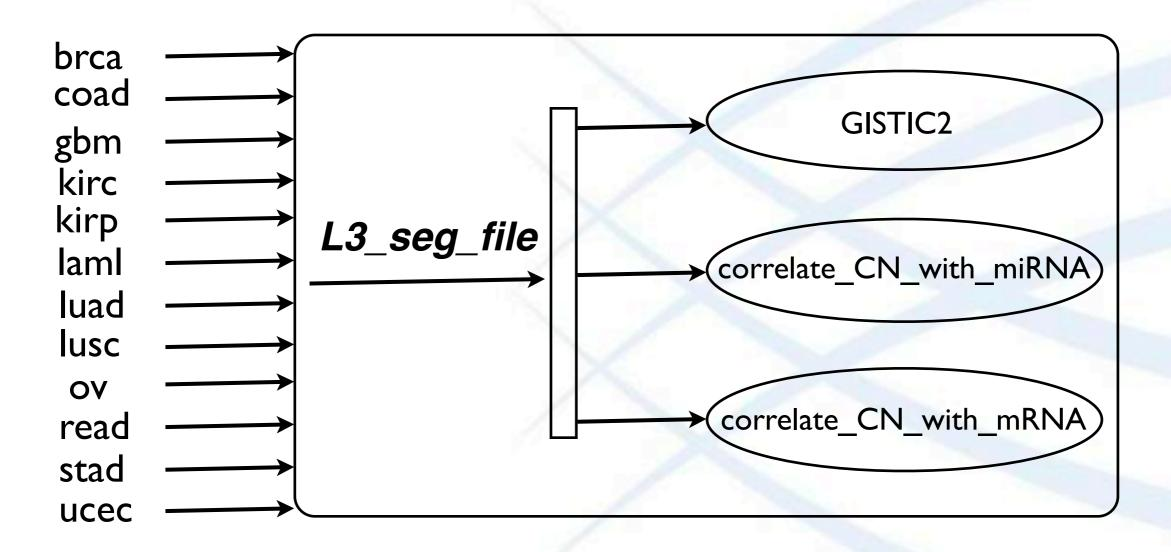
% run

Then do it again Nov 15, 19, ... Then forget ... and search, search, search Then repeat everything for GBM, LUSC, LAML, ...

Then multiply by 10, 20, 30 researchers ...

Enter FireHose Annotations

- Logical identifier for datum: input or output
- Abstracts file system knowledge from algorithms
- Transparent multiplexing across TCGA tumor types

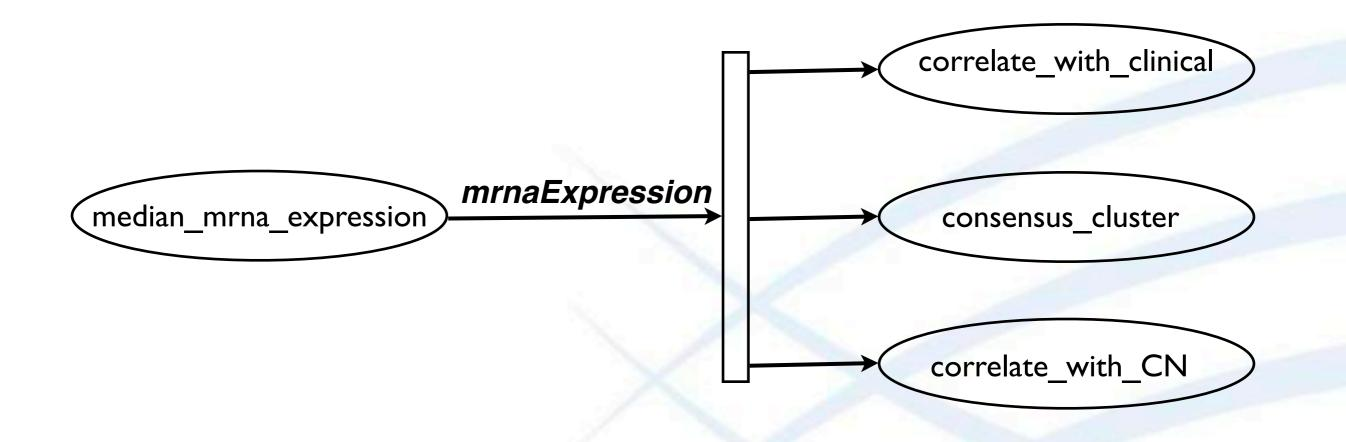


All "for free" once algorithm in



- One learns to care less about directories ...
- And LSF parallel job dispatching, etc ...
- FH manages the nuisance details
- Still challenging, even on dedicated infrastructure with hundreds/thousands of nodes at our disposal
- Can be distributed (DCC connection is,)
- But devil-in-details work remains for runs across institutional boundaries, esp in compliance with privacy requirements

Also elegantly enforces workflow DAG constraints



FH will not run latter 3 modules until *mrnaExpression* annotation populated with value from first module

VI. Example

• Gistic2 attempted for all 12 tumor types in 11/5

Tumor	Biospecimen #	Any level I data	clinical	CNAs	Methylation	mRNA	miRNA	Maf File
Туре			data					
BRCA	280	186	0	176	186	0	0	0
COAD	167	155	0	137	154	0	0	0
GBM	481	448	454	444	261	444	415	0
KIRC	213	41	19	39	40	41	0	0
KIRP	48	41	0	39	36	41	0	0
LAML	202	188	0	0	188	0	0	0
LUAD	129	33	0	21	32	33	0	0
LUSC	133	116	9	116	115	116	0	0
ov	586	571	520	570	425	568	566	384
READ	51	69	0	50	69	69	0	0
STAD	82	35	0	35	0	0	0	0
UCEC	70	24	0	24	24	0	0	0
Total	2442	1907	993	1651	1530	1312	981	384

Plenty of CNA data

V GISTIC2 (<u>REPORTS</u>)

W NOT_READY (1)

Individual_Set

Expressions with Invalid Results

<u>PR_GDAC_LAML</u> snp__genome_wide_snp_6__broad_mit_edu__Level_3__segmented_cna__seg

READY (0)

PENDING (0)

RUNNING (0)

COMPLETED (0)

Only LAML did not run

• Results for 4 tumor types (OV, GBM, Breast, Colon) then injected into Tumorscape portal

TCGA Copy Number Portal

Copy Number Alterations Across Multiple Cancer Types

Deletions

Analysis by Cancer Type

Summary

Amplifications

Explore genome-wide GISTIC analysis results by cancer type.

http://www.broadinstitute.org/tcga

Cancer Type: GBM Available Data: 77 peaks Page: 1 2 3 4							
Peak Region	#Genes in Peak	Residual Q-value	Frequency of Amplification			Genes in Selected Peak	
Реак кедіоп			Overall	Focal	High-level	Genes in Selected Peak	
chr7:54921811-55061282	0	7.74E-201	0.879	0.485	0.539	Click on an underlined	
chr7:55192821-55236410	0	1.23E-183	0.877	0.48	0.539	peak region to launch IGV	
chr1:105820759-105825578	0	1.49E-112	0.406	0.318	0.298	on that region. Clicking anywhere else in the row	
chr12:56411705-56441489	3	9.24E-107	0.261	0.163	0.155	will display the list of	
chr17:18305567-18321119	0	1.5E-100	0.369	0.34	0.286	genes in that peak. You cannot select a row to	

See Andrew Cherniack poster for details

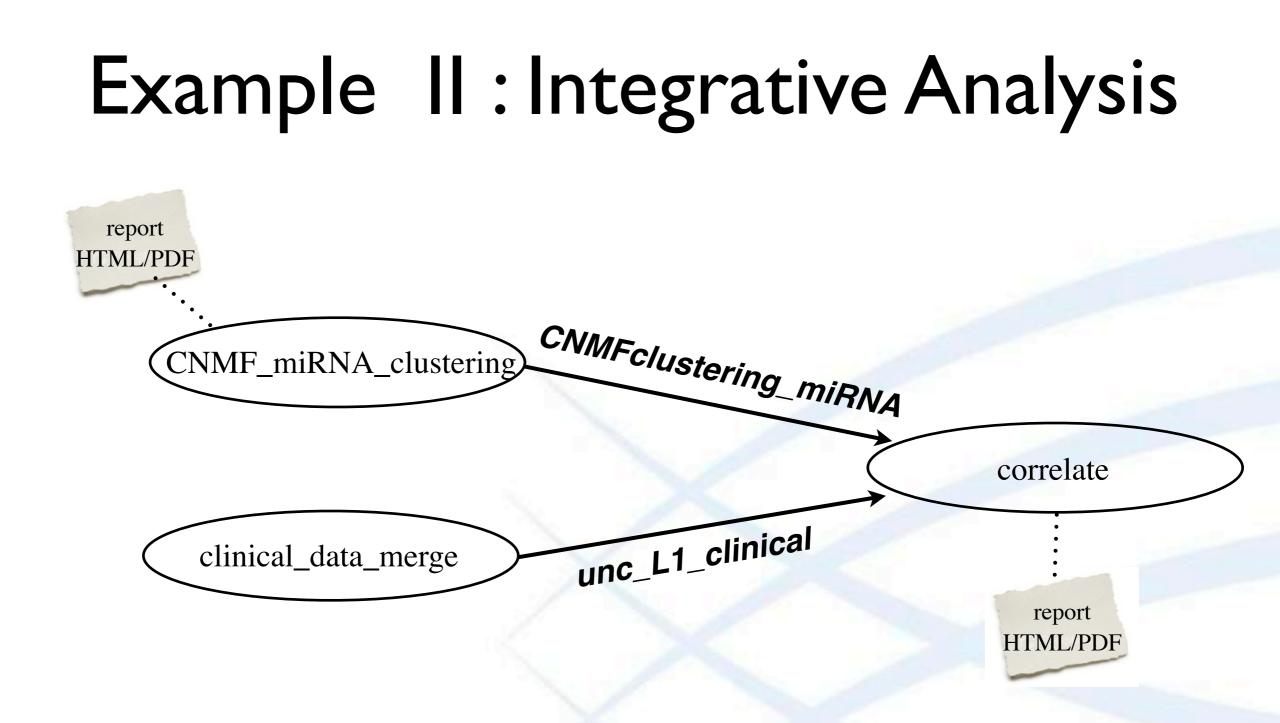
With thanks To: Steve Schumacher, Reid
Pinchback, Rameen Beoukhim, Matthew Meyerson

Gistic Pipeline Assessment

 Overall results look very similar to OV manuscript, including all of our reported findings

- Diffs due to pipeline using SNP 6.0 data (482 samples) with CNV list not yet reflecting that
- VERSUS manuscript using Agilent data (489 samples) filtered against MSKCC/Agilent CNVs
- Focusing on SNP6.0 to accomodate future tumor types in which there are only SNP6.0 data

See Gaddy for more details.



- Reports bundled with outputs: HTML default, PDF optional
- Summary Format: still need work, but converging
- All packaged & uploaded to DCC from 11/5 OV run



See For Yourself

Inside FireHose

Live without a net But with a network

<u>miRNA CNMF clustering</u> <u>correlated with clinical</u>

View on laptop

Meek & timid with no network

miRNA CNMF clustering correlated with clinical

(switch to browser)

<u>caftps.nci.nih.gov</u>

/users/gdacbroad

VII. Future

Task not simple \longrightarrow not supposed to be easy

- Datasets are gigantic and algorithms evolving
- Privacy necessary but burdensome constraint
- But significant progress demonstrated
- The beast of complexity being tamed ...
- Powerful system in place
- With strong conceptual foundation
- Producing tangible results
- Easily chew up 100 TB in few weeks

Forward March

Public Dashboard

• Increase transparency

Tumor	Samples	Pipeline	Status	
gbm	454	xyz	fail	
ov	520	abc	pass	

- Continue to widen usage & lower entry barriers
- Continue adaptation to GDAC production use case

Rigorous pipeline/annotation nomenclature No hacks to accommodate missing or ill-formatted data Improve reports Automatic SDRF-based upload to DCC

- Continue improving automation: scriptable control
- Continue fruitful interaction beyond our walls Growing staff now more able to translate discussion to actions
- Hope barcode --> UUID not dark storm on horizon?

Cancer now on borrowed time ... days are numbered.

Thank You!